JT0Kyushu vertical across

Bicycle Journey

2025November26th(Wed)~30th(Sun) 5Days Distance:526km Total Gain:8230m



Sata cape→Sakurajima→Kyomachi spa→Shiiba→Aso Uchimaki spa→Kokura

- ①26th(Wed) Sata cape→Kanoya→Sakurajima 92km+1094m
- (2)27th(Thu) Sakurajima→Kirishima→Kyomachi spa 112km+1972m
- (3)28th(Fri) Kyomachi spa→Yunomae→Shiibamura 94km+1903m
- (4)29th(Sat) Shiibamura→Aso mt→Aso Uchimaki spa 94km+1893m
- (5)30th(Sun) Aso Uchimaki spa→Hita→Kokura 134km+1368m

2025November26th(Wed) Kagoshima Sunrise at 6:55 Sunset at 17:15 2025November30th(Sun) Kokura Sunrise at 7:03 Sunset at 17:10

Moce example Each place→Satamisaki cape(Move by yourself)

Haneda airport→Kagoshima airport About 20-airplanes each day

 $6:2\ 5 \rightarrow 8:1\ 0$ $6:3\ 5 \rightarrow 8:2\ 5$ $6:4\ 0 \rightarrow 8:2\ 5$ Other domestic international airlines, direct transit flights on.

Bus Kagoshima airport→Kanoya city(6 4 k m) Kagoshima kotsu bus

 $9:0\ 0 \to 1\ 0:2\ 5$ $1\ 1:0\ 0 \to 1\ 2:2\ 5$ $1\ 3:0\ 0 \to 1\ 4:2\ 5$ $1\ 7:2\ 0 \to 1\ 8:4\ 5$

Kanoya \rightarrow Nejime(3 0 k m) Kagoshima kotsu bus 1 3:3 0 \rightarrow 1 4:2 1 1 8:2 5 \rightarrow 1 9:1 6

Nejime→Sata Izashiki port(1 8 k m)Kagoshima Kotsu bus 1 6:5 9 → 1 7:3 8 Sata Izashiki port→Sata cape Stay(1 2 k m)

*Nejime→Sata→Sata cape stay(3 0 k m + 5 0 8 m) Support car follow bicycle riding(Please wish in advance)

Kanoya~Nejime~Sata Izashiki port(1 4 k m for Sata cape) $1 6 : 1 0 \rightarrow 1 7 : 0 0 \rightarrow 1 7 : 2 8 : 1 Day 1 Bus$

Sata Izashiki→Sata cape Taxi available 0994-22-0900 Misaki taxi

Sata Izashiki port~Sata cape (1 4 k m), No local bus move. Please move by bicycle or taxi.

Knoya city lunch: Kanoya Rina city around MUSU Taketei pork courtlet Komatsu dining Sennari Japanese dining

By taxi Kagoshima airport→Sata cape stay: 1 4 3 k m·3 hours Kanoya city→Sata cape stay: 5 9 k m·2 hours

Pre stay sightseeing Sunset & Sunrise from Sata cape Misaki shrine the southend of Kyushu Sightseeing deck Saturday Go



Stay Satamisaki cape Uchiyamaso Minshuku 7893-2604Kagoshima pref Kimotsukigun Minamiosumi town Sata Umakago429-3 TEL: 0994-27-3833



TEL:0994-27-3836 Satamisaki cape Nagisa Minshuku 〒893-2604 Minamiosumi town Sata Umakago 460-1



On staying at Satamisaki cape, if over limit of riders, separate by group or sex in each Uchiyama, Nagisa inn.

If you wish to get car support for Sunset and Sunrise, let wu know in advance. (2.3km solo)

Uchiyamaso~Sata cape parking: 2.3km(By bicycle OK) Parking~Sata cape observation deck: 0.8km(By walk on foot only)

Sata cape observation deck Roof top observation deck: 24H OK 2nd floor room: 9~16h

November25th(Tue) Meet at19:00 Sata cape Uchiyamaso inn(Pre stay)

1st 26th(Wed) Sata cape→Kanoya→Sakurajima 92km+1094m



Stay Kokumin shukusha Rainbow Sakurajima Magma onsen spa 7891-1419 Kagoshima city Sakurajima Yokoyamacho1722-16 Tel: 099-293-2323



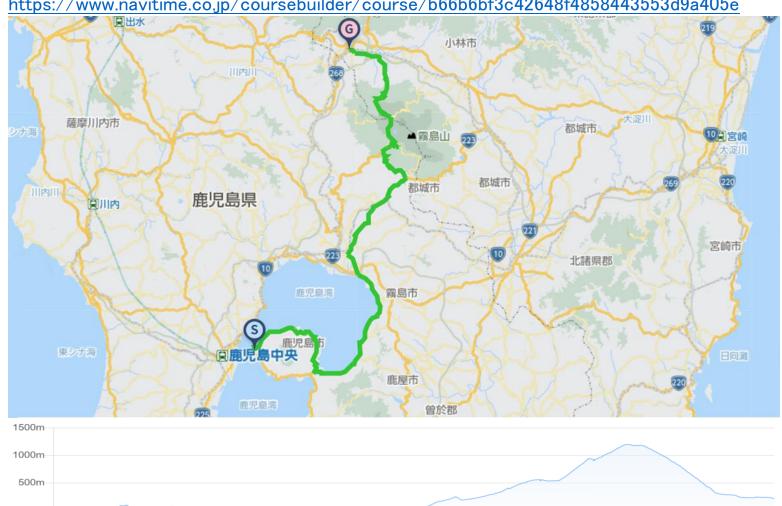
Other stay Sakurajima seaside hotel Sakurajima hotel

Public move: Kagoshima kotsu bus Sata Izashiki port→Nejime→Kanoya→Tarumi

XSata Izashiki port(14km) ~ Nejime(30km)7:45→8:13:1Day1Bus Other some buses each day

2nd 27th(Thu) Sakurajima→Kirishima→Kyomachi spa 112km+1972m

https://www.navitime.co.jp/coursebuilder/course/b66b6bf3c42648f4858443553d9a405e



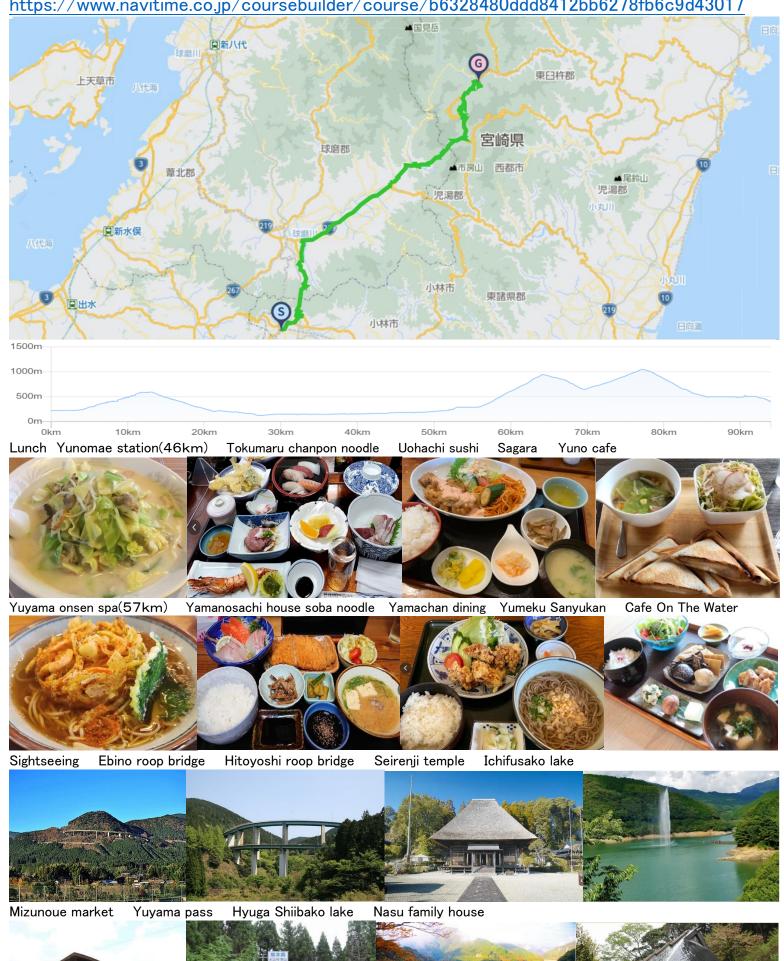
Lunch Kirishima Jingu station(63km) Black pork house Kirishima pass teahouse Only want curry shop Taverna Mangiare





3rd 28th(Fri) Kyomachi spa→Yunomae→Shiiba 94km+1903m

https://www.navitime.co.jp/coursebuilder/course/b6328480ddd8412bb6278fb6c9d43017





Tsurutomi house Miyazaki pref Higashi Usukigun Shiiba village oaza Shimofukura1818-1 TEL:0982-67-2320



Okuhinata ryokan Miyazaki pref Higashi Usukigun Shiiba village oaza Shimofukura 1747-26 TEL: 0982-67-2454



Nikaku ryokan Miyazaki pref Higashi Usukigun Shiiba village oaza Shimofukura1767-1 TEL:0982-67-2064 ※For female, possible to experience of esthetic(Need reservation)



Outside dinner Shiibaya dining Yamanaka dining



On staying at Shiibamura village Kamishiiba , if over limit of riders , separate by group or sex in each stays Tsurutomi , Okuhinata , Nikaku.

Public move: JR Yoshito line•Hisatsu line•Kumagawa train Kyomachi onsen station→Yoshimatsu station→Hitoyoshi station
→Yumae station(46km)

From Yumae station to Shiibamura village, no public transportation.

JR Yoshito line Nittoyo honsen line Kyomachi onsen station→Minami Miyazaki→Hyugasi station
Hyugashi station→Shiibamura village Matsuo:Shiiba village local bus Matsuo→Shiiba:Shiiba village taxi

From Yumae station to Shiibamura village, up from west, ①142-Route Kamishiiba Yumae line Fudno pass ②Route265, Iiboshi pass ③Route388号·Okawachi Kuwakibara forest road, 3-lines is available. We check the situation of under construction and other stopping, select the route.

4th 29th(Sat)

Shiiba→Aso mt→Aso Uchimaki onsen spa 94km+1893m

https://www.navitime.co.jp/coursebuilder/course/d67122abedc84114acbee137a38445d8 贝新大牟田 阿蘇郡 玉名郡 玉名郡 番匠川 菊池郡 ▲阿蘇山 熊本県の 阿蘇郡 ▲祖母山 佐伯市 西臼杵郡 延岡市 西臼杵郡 下益城郡 ▲国見岳 1500m 1000m 500m 70km 10km 20km 30km 40km 50km 60km 80km 90km Daikonya Lunch Takamori station(56km) Yamami chaya teahouse Umanokura Chigira Oraiken ramen noodle Grill do Kato Teahouse Tenoha an Sanroku kitchen Sightseeing Gogase valley Soyokyo valley Nagasaki cape observation deck Michinoeki Soyokaze park Takamoritoge pass



Other stay Soyamakyo Kintoki Yumeguri Oiso Gotake hotel Hokosugiso
Public move: Shiibamura village →Takamori station: Shiibamura village taxi
Minami Aso train•JR Toyohi honsen line Takamori station(56km)→Tateno station→Aso station(88km)


5th 30th(Sun) Aso Uchimaki spa→Hita→Kokura134km+1368m

https://www.navitime.co.jp/coursebuilder/course/9a9b169b60d644378bfe4699d5d57d08



Public move: Aso→Minamikokuni→Hita: Sanko • Nishitetsu bus

JRBRT Hikoboshi•JR Hita Hikosan line Hita station(53km)→Soeta→Tagawa Gotoji station→Kokura station



Ride Join Fee(Per day) 15,000JPY(Include Tax)

Included ride join fee: Travel attendant, Support car accompanying Support food supply(fixed limited)

*NOT INCLUDE Moving fee between your home to the starting point, food, stay, support food more than the limited, public move fee, sightseeing fee are all not included at all.

*Joining on the way, Leaving midway, traveling with one's bicycle using public transportation, you should pay the ride join fee per day for each you made application.

Max Possible Join13riders Minimum Number of riders;3-Riders(Full ride join) **Allowed partial join

Contact E-Mail Adress: soma@jtourism.jp

Please apply with the information as below.

We make estimation as the days you ride, ride fee, stay, food, public moving, sightseeing, for total costs.

Up to the formal application as below, let you show the personal information.

- •The day you ride •Your name •Sex •date, month, year of birth,age •Adress •Handy phone number •E-Mail address
- Stay and food wishes
- *We select and reserve the stay and foods. Personal arrangements are not possible by each riders.
- *Please give the wishes for shared room for men and women , single , twin , foods.
- XPlease stay in the stays at the organizer's designated stays.

In some case, we cannot meet your request and change the stays on designated.

- ·Please let me know the pre and post ride sightseeing wishes, settings.
- Possible to contact on the ride day (handy phone) & emergency contact (handy phone possible to contact to the substitute person **Other than the person riders yourself)
- •Experience of your biggest riding , distance(km), Elevation gained(m) implementation(Western calendar) season(month, spring summer fall winter) area(country, prefectures, course name)

If we judge that you do not have enough experience to participate in this project, we may decline your participation.

Rental bicycle

Possible to prepare rental road-bicycle, cross-bicycle

If you wish to have rental bicycle, please apply in advance. Request together for Tokyo cycling tour and rental cycle, the partnership ship company.

① Height(cm)②weight(kg) ③bicycle model you wish ④Helmet ⑤grab ⑥pedal (binding or flat) ⑦Bicycle receiving place Please let me know them when apply. Sometime, it may not turn out as you wish. Prepare wears and shoes by yourself. I estimate rental price up to the information

Implementation notification; After recruitment deadline to some days before the starting, number of riders, weather forecast, judge the implementation and contact directly to the riders.

Refund; In case of impossible to hold the phan, we pay back Amount excluding expenses such as fees from ride participation fee.

If the participant is unable to participate due to circumstances, paid ride participation fees will not be returned.

If it becomes impossible to run due to weather or local situation judgment after the start, paid ride participation fees will not be returned.

- •Take ride onto the tour recommended courses with group rides and solo freerides
- •There is no competition for time. Riders work together to reach the goal. Awards will not be given based on ranking
- There will be no traffic control around the venue. Please follow the local traffic rules.
- Group rides/recommended course rides are the basics. Please notify in advance for your wish on solo free rides.
- •It is also possible to switch to local wheeled transportation instead of riding due to physical condition etc.
- •The support car transports unnecessary luggage while riding a bicycle, supply support food, follow finishing.
- •The support car moves at the behind of the last rider, basically.
- •If you ride out of the recommended course, we do not change the stay point.
- •There is no support rider leading or tailgating.
- •Those who can join that possible to reach their destination on their own using a smartphone, navigation system, or location search device, or possible on a group ride those who can accompany other members with cooperation.
- •If there is a significant delay from the moving of other riders in the group, we will give you instructions on how to move your bicycle to the stopover point, accommodation on the day, and the goal.
- The organizer will present recommended courses in advance, but the support car will not be providing detailed guidance to riders while moving alongside them along the way.
- •Bicycles, helmets, puncture kits, bike bags, clothing, cold weather gear changes, etc , please prepare what you need and bring it with you by yourself.
- •Please wear brightly colored clothing such as red, yellow, and white. Never wear dark colors such as black or navy blue. We will lend you a red jacket if necessary.
- •You are responsible for your own bicycle maintenance and repairs. Please prepare your own spare tubes, maintenance tools, etc.
- standing air pumps and tool boxes will be carried in the support car.
- Please carry a lightweight soft bicycle bag. Carry it with you while riding, so you can move around while riding.
- •Depending on where we are staying, bicycle bags may also be used to store your bicycle inside the hotel. Please be sure to carry bicycle bag.
- •If you wish to store your bicycle in the accommodation, please help us store it in a bicycle bag when you enter the stay and bring it into the building.
- ·Hard and semi-soft large cases compatible with airplane rides cannot be transported on the road by the support car.
- •If you are joining with a large wheeled device with a hard case or semi-soft case that is compatible with airplane wheeling, after refilling the soft bicycle bag, check-in at the departure/arrival airport and advance transportation to the planned goal point are required.
- •Please purchase your own travel insurance and bicycle insurance. Please purchase bicycle insurance with a personal liability amount of 200 million yen or more.
- •Please bring your insurance card with you when participating. We check your carry-on the insurance before departure.
- •In terms of event, in case injury and illness occur, the participates have no objection to receiving first aid. The organizers will not be held responsible for the method, process, etc.
- •The participates in addition to the participants, relatives, heirs, executors, trustees, etc. will not make any claims for damages, etc regardless of the cause, the organizers will be exempt from responsibility in case of accidents, losses, injuries, illnesses, etc. during the event (including aftereffects)
- •We eat lunch around noon at the same near restaurant in the same area as possible, depending on the progress of the tour group.
- •Lunch, dinner, breakfast, and bathing fees are not included in the ride join fee.
- •Support food is also dependent on paid donations from past participants. When you use it, please donate to volunteers or goods.
- Toll road usage fees, sightseeing fees, and travel expenses are not included in the ride participation fee.
- •Routes and expenses occured for group transportation will be decided on-site after discussion, taking into account terrain, weather and progress.
- •Transportation costs from your home to the meeting/dissolution location and use of public transportation midway are not included.
- •To maintain your health and maintain hygiene, please take a bath, shower, and change of clothes before using public transportation after your ride before going back to your home.
- •To avoid inclement weather or traveling in the dark after sunset, we may ask you to turn back, take a shortcut, or take a bicycle onto train move from a station along the way.
- Participants are responsible for safety, course management, bicycle maintenance, cold/heat resistant clothing, measures

to prevent bicycle stolen, etc.

- •If we decide that you cannot participate safely at your own risk, if you are causing a significant nuisance to other participants, or if you are unable to follow the instructions of the staff, you will be asked to leave the venue even midway through
- •Please note that the participation fee will not be refunded under any circumstances.
- Sightseeing recommendations: If you arrive early and have time, please go sightseeing on your own.
- •If you have a request for sightseeing in advance, we will take time in advance and provide support, such as temporarily taking over your bicycle.
- If you consult with us in advance, we will be able to arrange and provide on-site guidance regarding recommended tours for the day before and after ride.

Accommodation, dinner and breakfast

- This is a ride tour in which the organizer decides in advance which lodgings to stay at and travels from one inn to another to sightseeing spots and famous places.
- •Accommodation fees are not included in the ride participation fee. It will be included in the cost estimate as a necessary expense at the time of application.
- Recommended accommodation, dinner and breakfast will be arranged by the organizer. Subject to change.
- •As much as possible, we prepare at lodging locations bicycle storage in or near the hotel, a large hot spring bath, yukata, dinner and breakfast, a sleeping room, and a power source.
- •We eat dinner and breakfast generally as a group at stay, but, if you wish to eat food outside the stay, please contact us in advance.
- •If you have dinner, breakfast, or bathing buying outside the building, we will not provide transportation by support car and not accompany. Please move on your own by walking or using public transportation.
- Each day, luggage will be loaded into the support car and the start will be from the meeting point at designated accommodation. Please come to the meeting point by the departure time
- •The meeting departure time is basically 7:30 am every morning, but it changes depending on the breakfast service time and driving distance, and will be decided locally.

Dealing BS Travel Service Co., Ltd

Japan Tourism Agency Registered Travel Agent (No. 347) Regular member of the Japan Association of Travel

Planning by

Japan Tourism Organization General Incorporated Association Representative Director Mikihiro Soma

Kyowa-bld 2F, 3-2-7, Shimbashi, Minato-ku, Tokyo, 105-0004, Japan

Inside BS Travel Service Co., Ltd

Mobile 090-4568-1444

E-Mail soma@jtourisn.jp Home-Page http://jtourism.jp/
